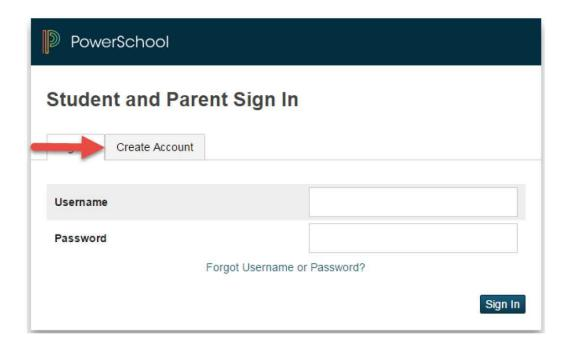
PowerSchool Parent Access

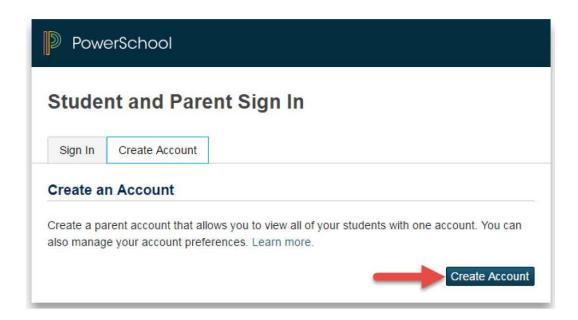
PowerSchool parent access is available for KIPP DC middle and high school students. To get your student specific access ID and password, please reach out to your school directly, then follow the steps below to register for parent access.

After registering as below, if you would like to use the mobile app, the PowerSchool app district code is MKRQ

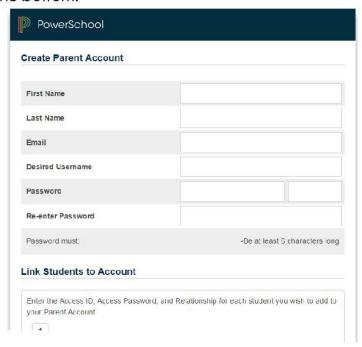
POWERSCHOOL PARENT ACCESS

- Navigate your browser to http://powerschool.kippdc.org/public.
- Click Create Account tab to get started.

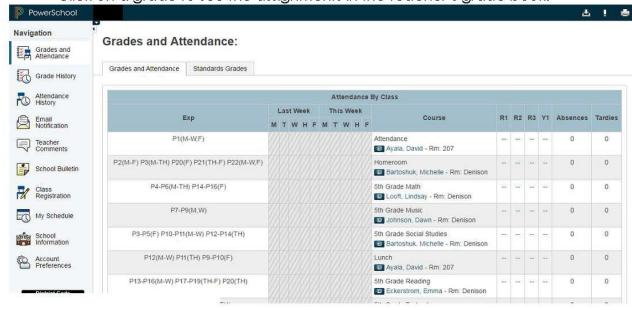




On the next screen, fill in your information at the top and your child's or children's information at the bottom.



- Log in using the username and password that you just created.
- On the first screen, you will see a summary of grades and attendance.
 - Click on a teacher's name in blue to send them an email.
 - Click on an absence to see the date.
 - Click on a grade to see the assignments in the teacher's grade book.



*Please Note: Printed grades (report cards) are final but grades in PowerSchool are real time and subject to change quickly. If you have any questions, please contact studentinformation@kippdc.org.